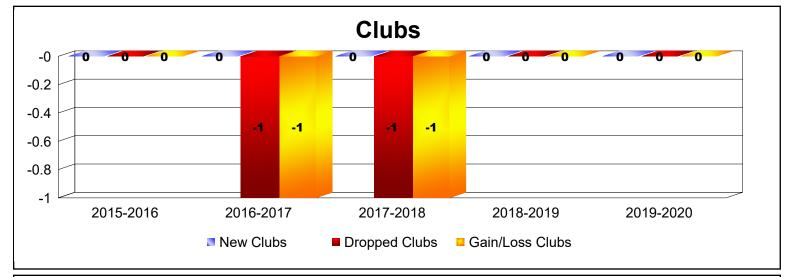
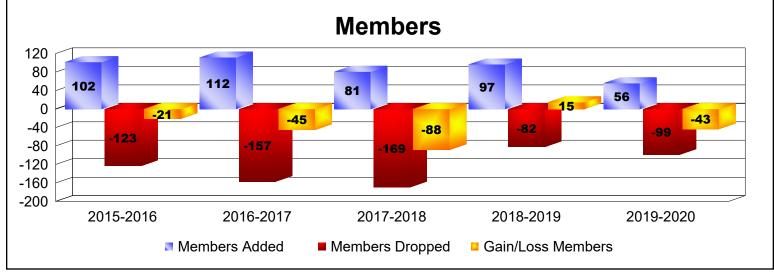
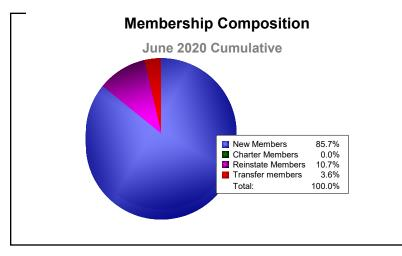
District A 9

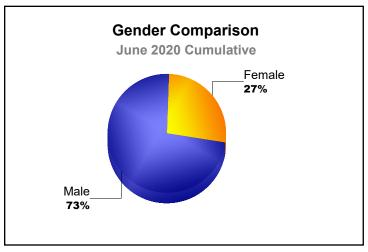
As of June 2020 Cumulative

Year	New Clubs	Dropped Clubs	Gain/ Loss Clubs	New Members	Charter Members	Reinstate Members	Transfer Members	Total Member Added	Total Members Dropped	Gain/ Loss Members
2015-2016	0	0	0	87	2	8	5	102	-123	-21
2016-2017	0	-1	-1	97	0	6	9	112	-157	-45
2017-2018	0	-1	-1	69	0	7	5	81	-169	-88
2018-2019	0	0	0	87	0	1	9	97	-82	15
2019-2020	0	0	0	48	0	6	2	56	-99	-43
Average	0	0	0	78	0	6	6	90	-126	-36









MBR0065 Page 1 of 1 7/7/2020 3:39:35AM